

Figure 3a. Graph for the Chinese Postman Problem

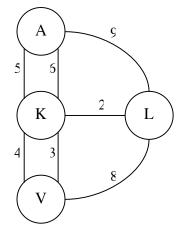


Figure 3b. Graph for the Chinese Postman Problem

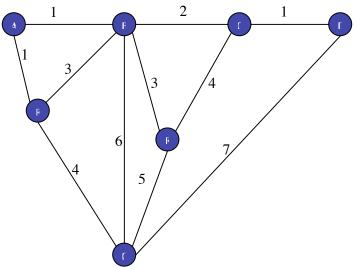


Figure 3c. Graph for the Chinese Postman Problem

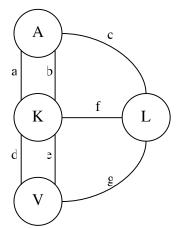


Figure 1c: Graph Depiction of Konigsberg

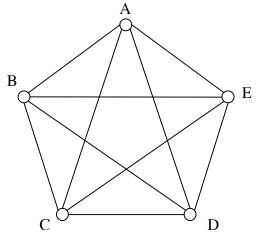


Figure 2a. Graph for the Eulerian Path Algorithm

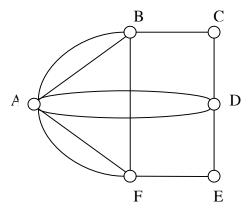
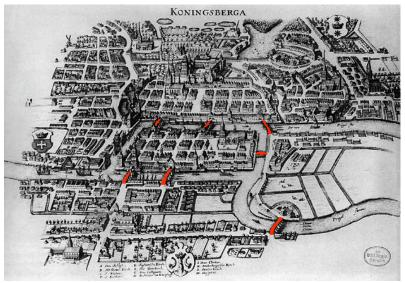
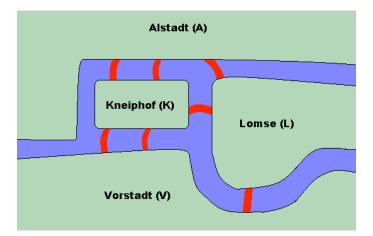


Figure 2b. Graph for the Eulerian Path Algorithm

## MAPS OF KONIGSBERG



Historical map of Konigsberg



Another Depiction of Konigsberg